

LET'S PLAY CLARINET

QUICK START GUIDE

- Getting started
- Fun Tunes
- Fingering Chart

Brittany Bauman Antonio Lao



PRACTICE JOY

We are thrilled that you decided to buy a **NUVO**Band CLARINET and if it's the beginning of your musical journey, we know it has the potential to change your life.

Music is a language. It connects us all and has the capacity to generate deep emotions. Love, joy, ecstasy or sorrow and everything in between. Just a few carefully chosen notes can induce intense emotions. There are, of course, other modes of universal human connection such as literature, film, food, and cultural traditions but music is perhaps the perfect accompaniment and conduit for all forms of connection.

Whether you are a complete beginner at the start of your journey or an accomplished musician, we hope you will enjoy the benefits of practicing often with your **NUVO**Band CLARINET. We designed it to make practicing easy and joyful. It's lightweight and durable so we encourage you to keep it out and practice often. Research shows that frequent short practices result in faster overall progress. You will be able to focus more intensely for short periods and you will likely practice more frequently if your instrument is out and ready to go whenever the mood grabs you!

We want to share in your journey so please feel free to reach out and show us what you have accomplished. It can get very dry working on the engineering aspect of our instruments so it fills us with joy to hear how people all over the world are making music with them.

Finally, we care about the impact of our products on our environment. Our instruments are designed to last forever and will take some knocks along the way. If you decide to move on from the **NUVO**Band family, please pass your instrument on to someone else who can enjoy the benefits. In the meantime, reach out to us if you ever need a spare part or some technical advice. You can register for your parts warranty which lasts for 5 years from the instrument's "birthday". After that, parts are readily available to purchase in most parts of the world and most problems can be easily fixed. See the "Repairs and Maintenance" page on our website.

Thanks for joining the NUVOBand family and keep practicing...it will be worth it!



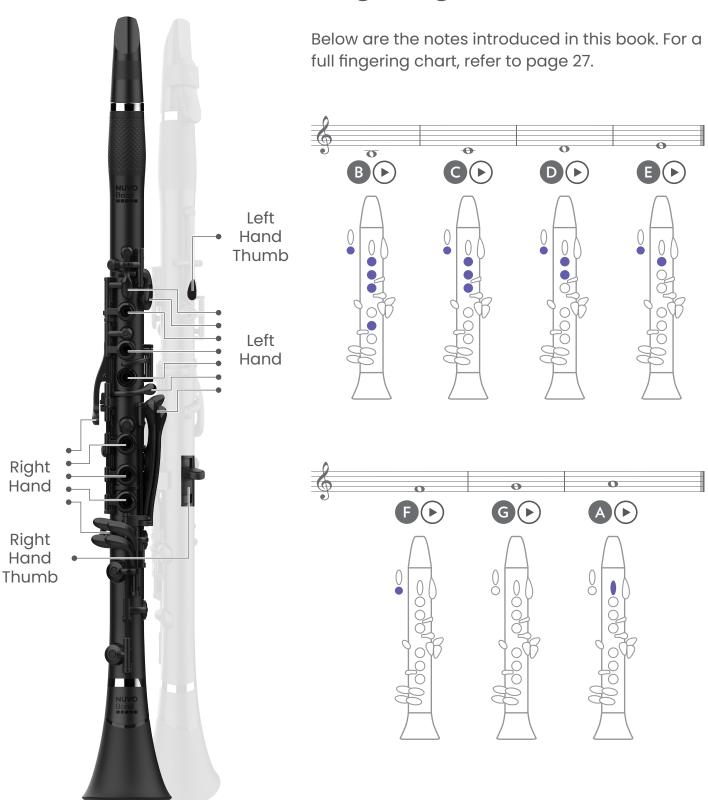
Contents

	Page
Meet the CLARINET	3
Care and Maintenance/Keeping it Clean	
Repairs	
Parts of the CLARINET/Mouthpiece Assembly	
Full Instrument Assembly	
Holding the CLARINET	
Playing Position	9
First Sounds: Embouchure	10
Articulation	11
CLARINET Fingering Chart	12
Let's Improvise	13
Track 1: Rock and Roll	
Track 2: Hip-Hop	
Track 3: 12 Bar Blues	
Track 4: Percussion	
Track 5: Classic Film	
Track 6: Latin Inspired	
Music Notation	14
Notes D and E	15
Tunes:	
Track 7: Solo Me	16
Track 8: Au Clair de la Lune	17
Track 9: Jig Saw	18
Track 10: Easy Rapper	19
Track 11: Funky Latin	20
Track 12: London Bridge	21
Track 13: Oh When the saints	21
Track 14: Jingle Bells	22
Track 15: Rainbow	23
Introducing Eighth Notes	24
Track 16: Jumping Jack	
Track 17: African Safari	
Full Fingering Chart	27

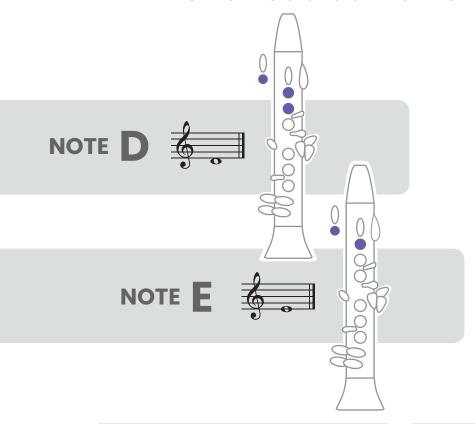
Meet the CLARINET

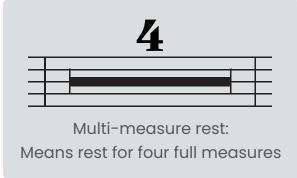


CLARINET Fingering Chart

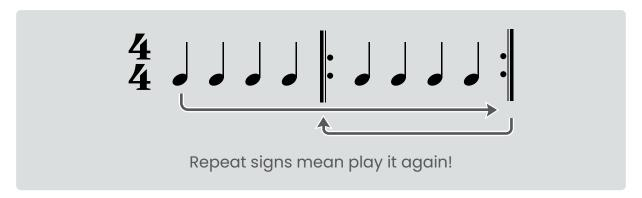


Let's Read Some Notes: D and E










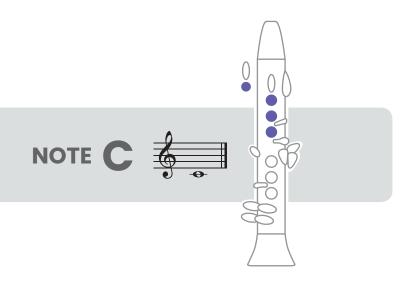
Let's Play Some Tunes

Now that you are comfortable with some notes, let's try some new and familiar tunes.



Listen to the track before playing this piece.
Practice moving your fingers to the different notes while listening/singing along with the recording.







Try singing the melody before you play. You can sing on a neutral syllable like "bah".





Au Clair de la Lune

Arr. Paul Barker



Keep it out!



Explore the rest of the LET'S PLAY series.

LET'S PLAY

www.nuvoband.com

Brittany Bauman Antonio Lao

